

Daily Derivatives & Market Report

CONTENTS

Page No.	Particulars
2	Market Summary
3	Nifty Futures – Derivatives Snap
4	Bank Nifty Futures – Derivatives Snap
5	Activity in Nifty Options
6	What do Nifty Technical suggest
7	Derivative Analysis
8	Disclaimer

Index Trend Analysis

Pivot(Daily)	Close	S2	S1	Pivot	R1	R2	Daily	Weekly	Monthly
Nifty	11917	11858	11887	11916	11946	11974	Buy	Buy	Buy
Sensex	39839	39633	39736	39836	39939	40038	Buy	Buy	Buy
Nifty Futures	11951	11903	11927	11951	11975	12000	Buy	Buy	Buy
Bank Nifty	31382	31134	31258	31363	31487	31591	Buy	Buy	Buy
CNX IT	15928	15786	15857	15977	16048	16168	Sell	Neutral	Buy
CNX Midcap	17820	17692	17756	17799	17863	17906	Buy	Neutral	Neutral
CNX Small Cap	6253	6215	6234	6247	6266	6279	Neutral	Sell	Sell

Wednesday, July 03, 2019



Market Summary

Domestic Indices	Close	Points	% Chg
SENSEX	39839.3	22.8	0.1
NIFTY	11916.8	6.5	0.1
MIDCAP	14961.9	16.4	0.1
SMLCAP	14320.0	36.9	0.3
BSEFMC	11442.0	47.1	0.4
AUTO	18139.9	-15.9	-0.1
POWER	2143.8	10.0	0.5
REALTY	2234.4	16.9	0.8
BSE IT	15650.6	-135.1	-0.9
BANKEX	35189.6	107.4	0.3
OILGAS	14740.8	26.6	0.2
METAL	11150.9	0.2	0.0

Currency Futures	Close	Pre. Pts	% Chg
29-July-19 EUR-INR	78.23	78.36	-0.15
29-July-19 USD-INR	69.09	69.16	-0.09
29-July-19 GBP-INR	87.03	87.48	-0.52
29-July-19 JPY-INR	64.27	64.00	0.42

Advance/ Decline	Adv	Dec	Un Ch.
NSE	956	812	115
BSE	1295	1195	162

FII/DII Capital Mkt*	Buy	Sell	Net
FII	3331	3721	(390)
DII	2777	2490	288

^{*}NOTE: - FII AND DII data figure is provisional

Market Commentary

Indian equity indices ended volatile session in green terrain on Wednesday, with Sensex and Nifty keeping their heads above crucial psychological levels of 39,800 and 11,900, respectively. Markets made a cautious start of day, as the finance minister stated that India's state-owned banks had classified Rs 1.50 trillion (\$21.76 billion) worth of loans as wilful defaults in 2018-19, with the biggest lender State Bank of India accounting for nearly a third. Adding worries among traders, India's services sector activity contracted in the month of June, as weak sales, competitive pressures and unfavourable taxation all hampered output. As per the survey report, the seasonally adjusted Nikkei Services Business Activity Index eased to 49.6 in June from 50.2 in May.

However, bourses remained in green for the most part of the day and ended higher, amid reports that Commerce Minister Piyush Goyal took a decision to set up a Cooperative Sector Exports Promotion Forum (CSEPF) under the National Cooperative Development Corporation (NCDC) which will work with 20 states and union territories in the area of export to achieve an agriculture export target of \$60 billion by 2022. Some support also came with after Union Minister of Skill Development and Entrepreneurship Mahendra Nath Pandey said that in coming months about 2.5 lakh new jobs will be created in the IT sector through the comprehensive skill Development programme.

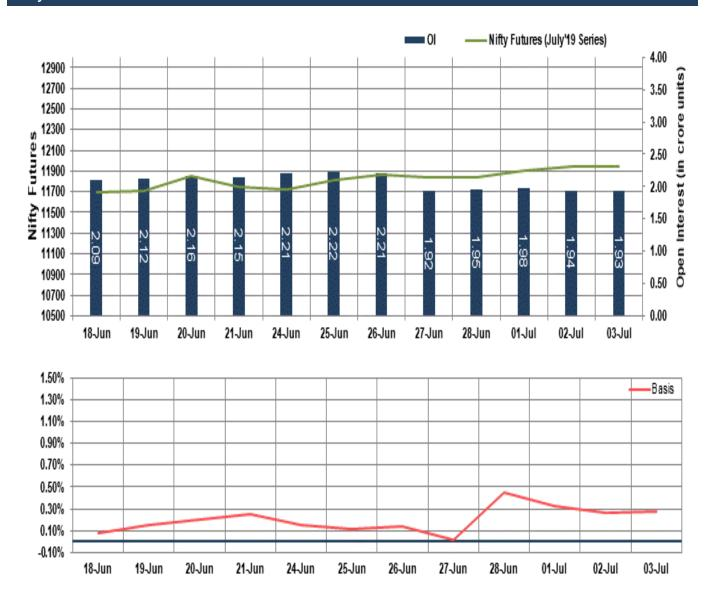
Market Turnover & FII Derivative Data

Market TO	Current	Previous	Net%
BSE CASH	1712	1639	4
NSE CASH	27873	27769	0
NSE FO	980052	965185	2

FII Derivatives	Buy	Sell	Net
Ind. Futures	1580	1572	7
Ind. Options	181835	182078	(243)
Stk. Futures	8859	8398	461
Stk. Options	3039	3026	13



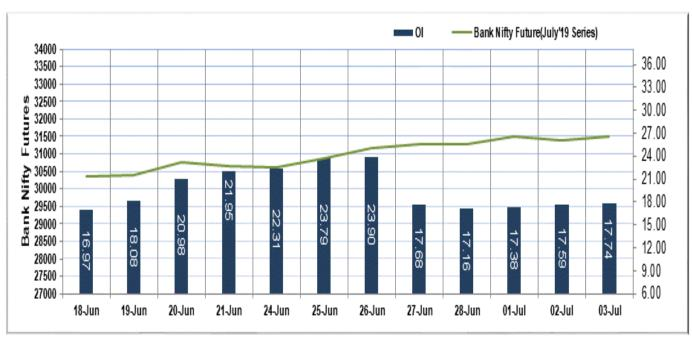
Nifty Futures

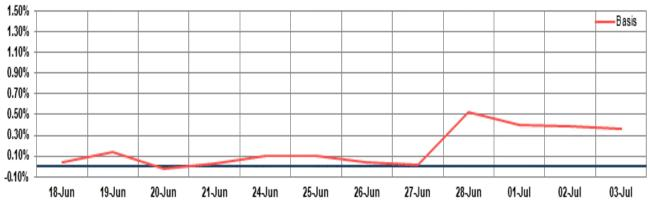


Wednesday, July 03, 2019

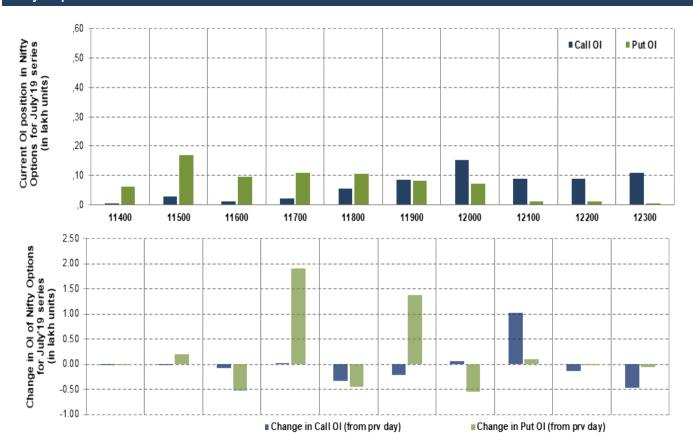


Bank Nifty Futures





Nifty Options



Note – Change in OI of Nifty Options refers to change from previous trading day Source-NSE, SIHL Derivatives Research (Institutional Equities)

- → Among Nifty calls 12,000 SP from the July month expiry was the most active call with an addition of 0.07 million in open interest.
- → Among Nifty puts, 11,500 SP from the July month expiry was the most active put with an addition of 0.02 million open interests.
- → The maximum OI outstanding for Calls was at 12,000 SP (1.54mn) and that for Puts was at 11,500 SP (1.70mn)



Nifty Technical & Indices Levels



Nifty Cash prices have settled at 11916.75 marginally up by 0.05 percent from the previous close. On the upper side it has resistance of 11950 and 12000 levels, while lower side it has support of 11850 and 11800 levels. Intraday traders should be cautious and take position accordingly.



Fresh Longs ↑Open Interest ↑ Price							
Scrip	Prev. OI	Cur. OI	% Chg. OI	LTP	Price % Chg		
JUSTDIAL	24,40,200	27,09,000	11.02	775.85	4.80		
JUBLFOOD	26,47,500	28,93,500	9.29	1240.45	0.32		
ARVIND	64,62,000	69,60,000	7.71	67.60	3.05		
IBULHSGFIN	1,71,78,400	1,83,40,000	6.76	695.05	7.58		
Short-Covering ↓ Open Interest	Price						
Scrip	Prev. OI	Cur. OI	% Chg. OI	LTP	Price % Chg		
BERGEPAINT	26,37,800	25,03,600	-5.09	318.60	0.27		
DHFL	2,14,68,000	2,03,40,000	-5.25	72.35	10.71		
ONGC	5,40,30,000	5,08,53,750	-5.88	166.80	0.66		
TORNTPOWER	44,16,000	41,01,000	-7.13	310.40	2.65		
Fresh Shorts ↑ Open Interest ↓ P							
Scrip	Prev. OI	Cur. OI	% Chg. OI	LTP	Price % Chg		
IGL	40,83,750	55,96,250	37.04	304.30	-2.84		
RELCAPITAL	1,29,57,000	1,51,05,000	16.58	54.00	-0.64		
MGL	8,37,000	9,57,000	14.34	822.00	-0.89		
NIITTECH	9,52,500	10,30,500	8.19	1330.15	-0.47		
Long Unwinding ◆ Open Interest	→ Price						
Scrip	Prev. OI	Cur. OI	% Chg. OI	LTP	Price % Chg		
UPL	1,43,26,200	1,40,32,800	-2.05	654.50	-0.36		
ACC	21,75,600	21,26,800	-2.24	1569.85	-0.36		
SRF	9,54,000	9,30,750	-2.44	3051.65	-1.13		
CUMMINSIND	16,28,200	15,88,300	-2.45	768.75	-0.11		



Disclaimer:

The Information provided by SMS or in newsletter or in any document has been prepared by Shah Investor's Home Ltd (SIHL). The Information provided by SMS or in newsletter does not constitute an offer or solicitation for the purchase or sale of any financial instrument or as an official confirmation of any transaction. The information contained herein is from publicly available data or other sources believed to be reliable, but we do not represent that it is accurate or complete and it should not be relied on as such. SIHL or any of its affiliates/ group companies shall not be in any way responsible for any loss or damage that may arise to any person from any inadvertent error in the information contained in this report or SMS. This Information provided by SMS, reports or in newsletter is provided for assistance only and is not intended to be and must not alone be taken as the basis for an investment decision. The user assumes the entire risk of any use made of this information. Each recipient of this Information provided by SMS, report or in newsletter should make such investigation as it deems necessary to arrive at an independent evaluation of an investment in the securities of companies referred to in this information provided by SMS, report or in newsletter (including the merits and risks involved), and should consult his own advisors to determine the merits and risks of such investment. The investment discussed or views expressed may not be suitable for all investors. This information is strictly confidential and is being furnished to you solely for your information.

The information should not be reproduced or redistributed or passed on directly or indirectly in any form to any other person or published, copied, in whole or in part, for any purpose. The information provided by report or SMS is not directed or intended for distribution to, or use by, any person or entity who is a citizen or resident of or located in any locality, state, country or other jurisdiction, where such distribution, publication, availability or use would be contrary to law, regulation or which would subject SIHL and affiliates/ group companies to any registration or licensing requirements within such jurisdiction. The distribution of this Information provided by SMS or in newsletter in certain jurisdictions may be restricted by law, and persons in whose possession this Information provided by SMS or in newsletter comes, should inform themselves about and observe, any such restrictions. The information given or Information provided by SMS, report or in newsletter is as of the date of the issue date of report or the date on which SMS provided and there can be no assurance that future results or events will be consistent with this information. This information is subject to change without any prior notice. SIHL reserves the right to make modifications and alterations to this statement as may be required from time to time. However, SIHL is under no obligation to update or keep the information current.

Nevertheless, SIHL is committed to providing independent and transparent recommendation to its client and would be happy to provide any information in response to specific client queries. Neither SIHL nor any of its affiliates, group companies, directors, employees, agents or representatives shall be liable for any damages whether direct, indirect, special or consequential including lost revenue or lost profits that may arise from or in connection with the use of the information. Past performance is not necessarily a guide to future performance. The disclosures of interest statements incorporated in the Information provided by SMS, report or in newsletter are provided solely to enhance the transparency and should not be treated as endorsement of the views expressed in the report. The analyst for this report certifies that all of the views expressed in this report accurately reflect his or her personal views about the subject company or companies and its or their securities, and no part of his or her compensation was, is or will be, directly or indirectly related to specific recommendations or views expressed in this report.

About Us:

Shah Investor's Home Ltd (SIHL) is an ISO 9001:2008 Certified financial Services Company established in 1994 at Ahmadabad, Gujarat. Customer satisfaction is guaranteed through our diversified product portfolio, professional management and customer first attitude. SIHL was the first broking house in Gujarat with membership in National Securities Depository Ltd (NSDL) and was the first broking name providing services in NSE F&O in Ahmedabad. Today, SIHL ranks among the top most players in Gujarat in retail stock broking area with 45 branches, 350 franchisee across India and providing service to more than 1,25,000 clients.

Wednesday, July 03, 2019